
Solenoid Operated DC Valves With Monitoring Switch, YDS Series

- It can monitor the spool position shifting correctly.
- It is adopted with no-contact parts and zero-torn part with long life.
- It can choose PNP output and directly check the function with little
- There is no special requirement for the water level in the fluid and the pollution.
- Dust-proof and water-proof level is IP 65. It will not be interfered by the external magnetic field.

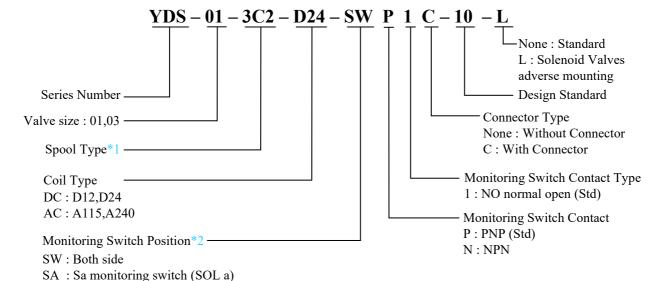
It is available for injection machines, machine tools and the other hydraulic machines that need to improve the safety.



Specification

| Valve Type | Model Numbers | Max. Flow* L/min. | Max. Operating Pressure Kgf/cm ² | Max. T- Line Back Pressure Kgf/cm ² | Max. Changeover Frequency Cycles/min. | Mass Kg |
|---------------|-----------------|-------------------------|---|---|---|------------|
| Standard | YDS-01-3C%-%-10 | 80 | 315 {Spool Type 60 Only 250} | 160 | 300 {R Type Sol. Only 120} | 3 |
| | YDS-01-2B%-%-10 | | | | | 2.4 |
| Standard | YDS-03-3C%-%-10 | 160 | 350 {Spool Type 60 Only 250} | 210 | 120 | 7.2 |
| | YDS-03-2B%-%-10 | | | | | 5.6 |

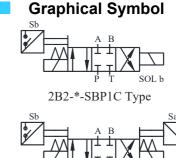
Model Number Designation

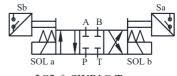


- *1. Flow rate is as same as Y-01-*-10 & YD-03-*-10 For other details. please refer EI-V4-0124 & EI-V4-0227.
- *2. The monitoring switch (Sa) of SOL a is at B port. The monitoring switch (Sb) of SOL b is at A port.

SB: Sb monitoring switch (SOL b)

NOTE: This series of valves can not be mounted in vertical position.

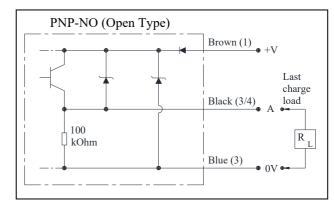






Monitoring Switch and Wiring Diagrams

| Item | Specification | |
|---------------------------|----------------------|--|
| Supply Voltage Range | 10~30 VDC | |
| Max. Output Current | 200 mA (32 VDC max.) | |
| Switching Frequency | 600 Hz | |
| Ambient Temperature Range | -25~70 °C | |
| Degree of Protection | IP 67 | |



• IP65-equivalent dust and water resistant

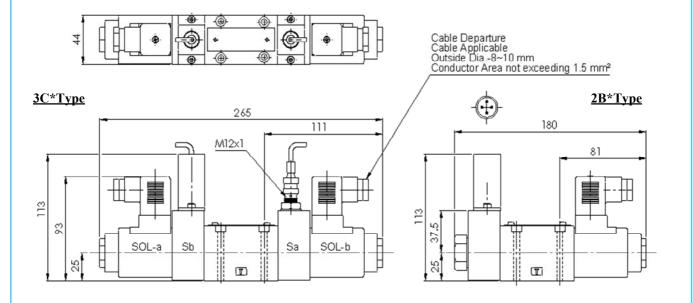
On request can be customized up to IP68/69. Consult YUKEN for more details.

Mounting Bolts

| Valve Model No. | Soc. Hd. Cap Screw | Qty. | Mounting Bolt Kit Number |
|--------------------|-----------------------|------|-----------------------------|
| YDS-01 | M5 x 45 Lg. | 4 | BKDSG-01-50 |
| YDS-03 | M6 x 35 Lg. | 4 | BKDSG-03-20 |

YDS-01 (Mounting Surface: ISO 4401-AB-03-4-A Standard)

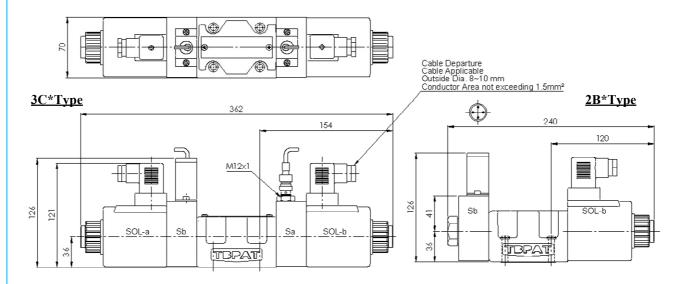
DIMENSIONS IN MILLIMETRES



NOTE: For dimensions of valves & mounting surface, please refer Y-01-*-10 Valve (EI-V4-0124).

YDS-03 (Mounting Surface: ISO 4401-AC-05-4-A Standard)

DIMENSIONS IN MILLIMETRES



NOTE: For dimensions of valves & mounting surface, please refer YD-03-*-10 Valve (EI-V4-0227).